Improved the performance of brightness preserving ABC based image enhancement for color images

Malika¹, Randir Singh²

¹Student,²Associate Professor Department of Electronics& Communication Engineering, Sri Sai College of Engineering & Technology, Badhani, Pathankot, Punjab (India)

Abstract- Image enhancement performs an important part in the perspective primarily based applications. Recently function is performed in the field of digital image enhancement. This document states a customization involving the lower comparison enlargement techniques that happen to be using the novel singular value decomposition (SVD) with regard to retaining the indicate illumination of the given image. While the SVD-based techniques boost the lower comparison photos through scaling their singular value matrix, they will often don't deliver satisfactory results for several very low comparison image. The general aim involving these studies tasks are to enhance the picture enlargement approach further. The latest process could possibly have the capacity to increase the accuracy rate involving image enhancement in which it will utilize artificial bee colony as well as the use of giuided image filter while enhancing the image to enhance the results further. In this we have used Artificial bee colony to enhance results as well as ABC search has ability to find optimistic adjustment factor. Therefore it will provide more optimistic results also to preserve edges further by using trilateral filter. It has been found that image enhancement using ABC search is better than SVD, ACO and PSO. This paper finally winds up the several boundaries regarding earlier approaches.

Keywords: Image enhancement, Singular Value Decomposition, Ant Colony Optimization, Guided image filter.

1.INTRODUCTION

Image enhancement techniques have been widely utilized in many software of image processing where the subjective excellent of images is vital for people interpretation. Image enhancement indicates although the growth of an image by rising control of several characteristics or by means of falling ambiguity between amongst areas of the image. Image enhancement finds its applications in many fields of agriculture, education, forestry, remote sensing, fingerprint matching etc. But it is mainly used for preserving the illumination of underwater images. In recent years, you can find always a large no. of experts on the development of

image superiority, but just limited performs on underwater imaging.





e-ISSN: 2395-0056

p-ISSN: 2395-0072

Fig.1 a) Original Img

b) Enhanced Img

1.1 Discrete Wavelet Transformation

In numerical inspection and effective analysis, a discrete wavelet change (DWT) is just about any wavelet modify which the wavelets tend to be discretely inspected. In the same way compared to other wavelet modifications, an important positive position it offers a lot more than Fourier modifications will be worldly resolve: the item captures equally recurrence and also location data [9]. For example Haar wavelets and Daubechies wavelets.

Haar wavelets: The primary DWT was developed by Hungarian mathematician Alfréd Haar. For an info spoke to by a rundown of numbers, the Haar wavelet change may be considered to match up data qualities, putting away the distinction and passing the whole. This procedure is rehashed recursively, blending up the aggregates to give the following scale, which prompts contrasts and a last whole [30].

Daubechies wavelets: The most generally utilized arrangement of discrete wavelet changes was detailed by the Belgian mathematician Ingrid Daubechies in 1988. This details is actually considering the make use of replicate

relations to generate continuously better distinct samplings of the grasped new protect wavelet function; every single certainty is actually dual that will of the past scale. Daubechies infers a group of wavelets, the initial regarding which is the Haar wavelet. Passion for this field has annoying from that point forward, and various kinds of Daubechies distinctive wavelets had been produced [30].

1.2 Histogram Equalization (HE)

HE is generally applied at contrast enhancement appearing in diversity of programs because of its easy perform and efficiency. Through utilizing the cumulative occurrence function, it operates on smoothing the histogram and expanding the powerful range of the gray levels of the image. A few issue of the HE is that the precision of an image is modified following the HE, hence not perfect for customer electronic products and services, wherever maintaining the first perfection and increasing contrast are important to be able to prevent grating products [30].

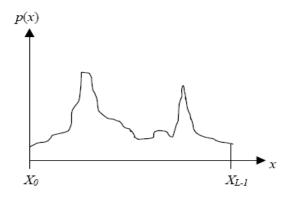


Figure 2. Histogram Equalization [28]

1.3 Discrete Wavelet Transformation-Singular value Decomposition (DWT-SVD)

The 2-D wavelet decomposition of a graphic is conducted by making use of 1-D DWT across columns. That approach decomposes a reduced distinction feedback image in to the four subscription parts namely LL, LH, HL, HH by utilizing DWT and estimates the Single value matrix of the low-low subscription band image. DWT-SVD approach reconstructs the increased image during the Inverse DWT [18].

1.4 PROPOSED TECHNIQUES

1. GUIDED IMAGE FILTER

The guided image filter function works edge-preserving smoothing on an graphic, applying necessary of a next graphic, identified as a suggestions graphic, to help the particular filtering. This suggestions graphic is most likely the graphic by itself, a different variation with the graphic, or even a different image. Led graphic filtering is really a town functioning, such as different filtering operations, nevertheless accounts for the particular research with an area in the attached spatial town from the suggestions graphic any time calculating the value of the particular production pixel.

e-ISSN: 2395-0056

2. ARTIFICIAL BEE COLONY (ABC)

ABC algorithm, the colony of artificial bees contains three groups of bees: employed bees, onlookers and scouts. Some sort of bee waiting around on the party area to generate choice so that you can decide on a eating place, known as a great viewer and also a bee exploring eating place visited independently in the past is called a great utilized bee. Some sort of bee undertaking randomly look for is named a scout. Inside the ABC formula, 1st fifty percent of the community includes utilized manufactured bees and also the wife or husband make up the onlookers. For any eating place, generally there is just one utilized bee. To paraphrase, the volume of utilized bees equals the volume of food resources across the hive. This utilized bee whose eating place will be tired with the utilized in addition to viewer bees gets a scout.

- 1. Initialize a random population
- 2. Evaluate its fitness function
- 3. While (stopping criterion is not met)
- 4. Pick sites for neighborhood search
- 5. The bees for picked sites should be examined and fitness function is calculated
- 6. From each patch, the fittest bee should be selected.
- 7. Remaining bees are assigned to search randomly and evaluate their fitness
- 8. End while

2. RELATED WORK

Atta et al. (2015) [1] offered a alteration of the low distinction improvement methods that will derive with the single worth decomposition (SVD) suitable for keeping the exact imply intensity of a picture While using the planned method, this measured sum of single matrices with the suggestions picture as well as world-wide histogram equalization (GHE) picture is worked out to discover the single worthy of matrix with the equalized image. Bhandari et al. (2015) [2] explained basic policy for an enhanced and effortless approach intended pertaining to enlargement regarding darkish plus low kind the comparison satellite TV for pc image based on knee operate in addition to gamma static a static correction utilizing underneath the radar wavelet adjust having single value decomposition (DWT-



International Research Journal of Engineering and Technology (IRJET)

Volume: 04 Issue: 07 | July -2017 www.irjet.net p-ISSN: 2395-0072

SVD) may be thought out meant for quality improvement associated with credit. Pathak (2015) et al. [3] proposed image enhancement may be accustomed to strengthen digital quality regarding image. It is actually employed to enhance the stream-lined quality regarding picture that may be very accustomed to strengthen undesirable quality regarding graphic into good graphic and also image. This specific component states your appliance of global and local way for contrast picture improvement. Worldwide evaluation picture improvement helps minimal change regarding picture in a very internationally way. This sort of world wide improvement stays away from industrial noise and other dialing items of your stimulative image. Throughout world wide difference picture improvement if substantial examination occurs. Ghosh et al. (2014) [4] discussed the capacity for a new marketing criteria. The actual Cuckoo Find protocol all through tuning the actual impression development features pertaining to peak performance. The actual evaluate has long been carried out in relation to a pair of using the previous optimization protocol helped improvement, exclusively, Ancestral Algorithms plus Particle Swarm Marketing and sooner improvement methods Histogram Equalization plus Linear Big difference Grow methods. Jiezhang Cheng et al. (2014) [5] researched the pictures connected with outdoors displays received throughout haze, haze along with other local weather a short time usually have terrible distinction along with coloring reliability. Within this information, in order to efficiently enhance the degraded reflection throughout haze superior, decline the effect of the haze in order to outdoors targeted visitors online video media supervision methods, we considered the picture corrosion motive along with unclear process connected with photo throughout haze. Agarwal et al. (2014) [6] possess searched throughout healthcare photograph controlling; small evaluation photograph studies a difficult problem. Lower variance electronic photographs lower the capacity to get visitors to learn this image. Histogram set up strategies are used to extend an examination of all types of healthcare images. They can are actually predominantly wanted these types of healthcare images. These types of different types of treatments are widely-used to come across correct spots with cancer malignancy tumor areas with low-dose CT photographs, they are used to extend little anatomies including capillaries, bronchi nodules, inhaling and exhaling and also exhaling pathways and also pulmonary fissures. The top approach utilized for variance development is actually Histogram Equalization (HE). Negi (2014) et al. [7] summarized Photo Enlargement is actually main measures in Photo control. With this procedure, the original picture is actually set therefore the ensuing picture is actually more attractive compared to the original to get distinct applications. Preprocessing a graphic involve removing tones, border or maybe border growth, programmed borders examination,

clever evaluate correction along with segmentation. Photo enhancement is a fuzy manage technique simply. A picture enhancement technique accustomed to practice photographs could be amazing to get a specific however the identical influence is usually definitely not good more than enough to get another. Photo development is a inexpensive practice i.e. no place any other information so that you can the original image. Amira Bouaziz et al. (2014) [8] proposed the grade of finger print images strongly influences any fingerprint biometric system. To enable you to care for poor fingerprint images and overcome the limitations of conventional enhancement techniques, a cuckoo-search based formula for fingerprint image compare enhancement is proposed during this paper. The formula combines the by using cuckoo seek out both off white level mapping method of contrast augmentation, and the latest objective are being a fantastic metric for global fingerprint image augmentation. Therefore, the projected algorithm has proved to be extremely powerful for fingerprint image quality improvement for further control .Mathew et al. (2013) [9] offers a brand new satellite TV for pc photograph decision and as well perfection progress method in line with the discrete wavelet alter (DWT) and as well singular worth decomposition (SVD) is still planned. Satellite TV pictures included in a great deal of apps as an illustration geosciences reports, astronomy, and as well geographical information programs. The particular method additionally quotes the particular fresh worth matrix while using the low-low striped bass speaker wedding band associated with histogram equalized photograph and alters equally fresh worth matrices to acquire perfection superior graphic. The particular method is actually balanced with conventional photograph equalization techniques for illustration common recurrent histogram equalization and as well community histogram equalization. Gupta et al. (2013) [10] defined the many existing steps for that improvement linked with dark images; it has been detected if the images have certain notable area, then item becomes additional smart immediately after using the people techniques. The design has surfaced using this type of obtainable downside. Around this informative article be offers improved this parameter utilized previous.

e-ISSN: 2395-0056

3. METHODOLOGY

- Select any input Image of size M*N from computer storage
- 2. Implement 2D-DWT on input image that will split an image into four sub images namely LL, LH, HL and HH.
- 3. Apply SVD on LL sub band of DWT to improve the mean illumination of the actual Image.
- 4. Apply artificial bee colony search to find the optimistic adjustment value.
- 5. Then actual image is adjusted by utilizing optimistic adjustment value.

International Research Journal of Engineering and Technology (IRJET)

Volume: 04 Issue: 07 | July -2017 www.irjet.net p-ISSN: 2395-0072

- 6. The new improved LL sub band image is obtained by Inverse SVD.
- 7. Rebuild the decomposed image using inverse DWT.
- 8. At last step, the guided image filter is applied on Image to conserve the edges.

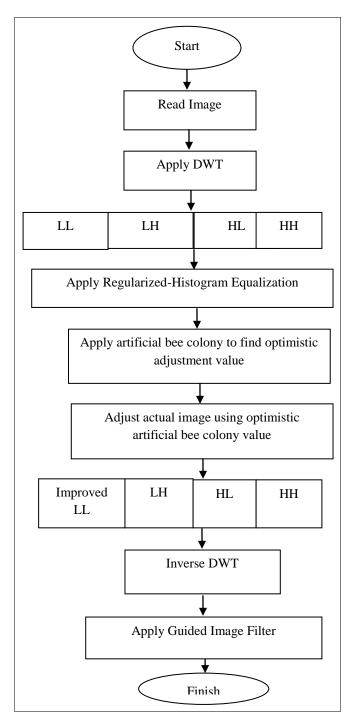


Fig 3: Flowchart of the proposed technique

4. RESULTS

For experimentation and implementation the proposed technique is evaluated using MATLAB tool u2013a. The evaluation of proposed technique is done on the origin of following parameters i.e. Entropy, peak signal to noise ratio (PSNR), and mean square error (MSE), based on different images.

e-ISSN: 2395-0056





Fig 4: Evaluation on Image

Figure 3(a) Moundou image showing the under water image. Image (b) shows the O/P existing enhanced image, Image (c) shows the improved image using ABC, Overall results indicate that the spatial resolution of proposed image is comparatively more than other techniques by using following parameters:

e-ISSN: 2395-0056 p-ISSN: 2395-0072

1. **RMSE** - Root-mean-square error can be a measure on the differences between valuations forecast by means of one or maybe estimator as well as valuations basically observed. It can be explained as:

Volume: 04 Issue: 07 | July -2017

RMSE =
$$\sqrt{\frac{1}{MN} \sum_{i=1}^{M} \sum_{j=1}^{N} (f(i, j) - f'(i, j))^{2}}$$

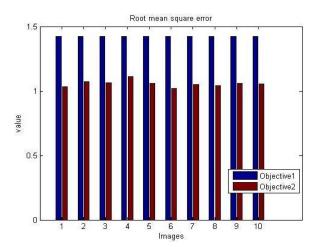


Figure 3 from the plot there is decrease in RMSE value of images with the use of ABC over other methods. This decrease represents improvement in the objective quality of the image.

2. Mean absolute Error- The mean absolute error (MAE) is a quantity used to measure how close forecasts or predictions are to the eventual outcomes. In statistics, the mean absolute error (MAE) is a quantity used to measure how close forecasts or predictions are to the eventual outcomes.

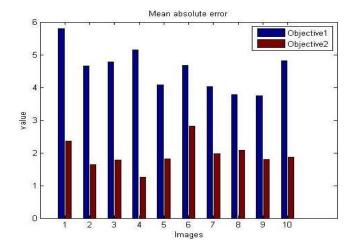


Figure 3 from the plot there is decrease in MAE value of images with the use of ABC over other methods. This decrease represents improvement in the objective quality of the image.

5.CONCLUSION AND FUTURE SCOPE

The work has presented an investigation on various image enhancement techniques. The review indicates the still many improvements are require in possible techniques to manage different images. The work indicates that the absolutely no technique will work for any type of images i.e. it can significantly preserve the natural appearance of an input image. In the existing method, The use of artificial bee colony while super-resolution and enhancing the image is also ignored by existing researchers. To get rid of this concern these studies features a revised approach. The objective of these studies tasks is to improve the style enhancement process further. The newest method could are able to improve the truth rate of image enhancement in joyful manner by utilizing artificial bee colony to find optimistic adjustment factor for DWT and SVD. The different of images been specifically taken for experimental purpose. Also different metrics has been considered to evaluate great and bad the proposed technique. The comparison between the earlier as well as the proposed method has clearly shown the proposed technique outperforms over the accessible methods. In near future we will improve the proposed technique further in such a way that it can handle weather degraded images like foggy, hazy, dusty rainy and cloudy.

6. REFERENCES

- [1] Atta, Randa, and Rabab Farouk Abdel-Kader. "Brightness preserving based on singular value decomposition for image contrast enhancement." Optik-International Journal for Light and Electron Optics 126, no. 7 (2015): 799-803.
- [2] Bhandari, A. K., Anil Kumar, G. K. Singh, and Vivek Soni.
 "Dark satellite image enhancement using knee transfer function and gamma correction based on DWT-SVD."

 Multidimensional Systems and Signal Processing (2015): 1-24.
- [3] Pathak SS, Dahiwale P, Padole G. A combined effect of local and global method for contrast image enhancement. In Engineering and Technology (ICETECH), 2015 IEEE International Conference on 2015 Mar 20 (pp. 1-5). IEEE.
- [4] Ghosh, Soham, Sourya Roy, Utkarsh Kumar, and Arijit Mallick. "Gray Level Image Enhancement Using Cuckoo Search Algorithm." In Advances in Signal Processing and Intelligent Recognition Systems, pp. 275-286. Springer International Publishing, 2014.



International Research Journal of Engineering and Technology (IRJET)

Volume: 04 Issue: 07 | July -2017 www.irjet.net

image contrast enhancement. In Advanced Technologies for Communications (ATC), 2013 International Conference on 2013 Oct 16 (pp. 386-391). IEEE.

e-ISSN: 2395-0056

p-ISSN: 2395-0072

- [17] Kotkar VA, Gharde SS. Image contrast enhancement by preserving brightness using global and local features. In Computational Intelligence and Information Technology, 2013. CIIT 2013. Third International Conference on 2013 Oct 18 (pp. 262-271). IET.
- [18] Bhandari AK, Gadde M, Kumar A, Singh GK. Comparative analysis of different wavelet filters for low contrast and brightness enhancement of multispectral remote sensing images. In Machine Vision and Image Processing (MVIP), 2012 International Conference on 2012 Dec 14 (pp. 81-86). IEEE.
- [19] Gupta, Kanika, and Akshu Gupta. "Image enhancement using ant colony optimization." IOSR J. VLSI Signal Process 1 (2012): 38.
- [20] Khan, Nafis Uddin, K. V. Arya, and Manisha Pattanaik. "A New Adaptive Thresholding in SVD for Efficient Image De-noising." In Proceedings of the International Conference on Soft Computing for Problem Solving (SocProS 2011) December 20-22, 2011, pp. 659-670. Springer India, 2012.
- [21] George G, Raimond K. A survey on optimization algorithms for optimizing the numerical functions. International Journal of Computer Applications. 2013 Jan 1; 61(6).
- [22] Rajput S, Suralkar SR. Comparative study of image enhancement techniques. International Journal of Computer Science and Mobile Computing-A Monthly Journal of Computer Science and Information Technology. 2013 Jan; 2(1):11-21.
- [23] Choudhury P, Tumblin J. The trilateral filter for high contrast images and meshes. In ACM SIGGRAPH 2005 Courses 2005 Jul 31 (p. 5). ACM.
- [24] Vij K, Singh Y. Enhancement of images using histogram processing techniques. Int. J. Comp. Tech. Appl. 2009; 2(2):309-13.
- [25] Su Z, Luo X, Deng Z, Liang Y, Ji Z. Edge-preserving texture suppression filter based on joint filtering schemes. IEEE Transactions on Multimedia. 2013 Apr; 15(3):535-48.

- [5] Ji X, Cheng J, Bai J, Zhang T, Wang M. Real-time enhancement of the image clarity for traffic video monitoring systems in haze. In Image and Signal Processing (CISP), 2014 7th International Congress on 2014 Oct 14 (pp. 11-15). IEEE
- [6] Agarwal TK, Tiwari M, Lamba SS. Modified histogram based contrast enhancement using homomorphic filtering for medical images. In Advance Computing Conference (IACC), 2014 IEEE International 2014 Feb 21 (pp. 964-968). IEEE.
- [7] Negi SS, Bhandari YS. A hybrid approach to Image Enhancement using Contrast Stretching on Image Sharpening and the analysis of various cases arising using histogram. In Recent Advances and Innovations in Engineering (ICRAIE), 2014 2014 May 9 (pp. 1-6). IEEE.
- [8] Bouaziz A, Draa A, Chikhi S. A Cuckoo search algorithm for fingerprint image contrast enhancement. In Complex Systems (WCCS), 2014 Second World Conference on 2014 Nov 10 (pp. 678-685). IEEE.
- [9] Mathew, Ammu Anna, and S. Kamatchi. "Brightness and Resolution Enhancement of Satellite Images using SVD and DWT." International Journal of Engineering Trends and Technology 4, no. 4 (2013): 712-718.
- [10] Gupta, Nidhi, and Rajib Jha. "Enhancement of High Dynamic Range Dark Images Using Internal Noise in DWT Domain." In Intelligent Interactive Technologies and Multimedia, pp. 66-74. Springer Berlin Heidelberg, 2013.
- [11] Huang, Shih-Chia and Chien-Hui Yeh. "Image contrast enhancement for preserving mean brightness without losing image features." Engineering Applications of Artificial Intelligence 26, no. 5 (2013): 148
- [12] Xie, Zhihua. "Single sample face recognition based on dct and local Gabor binary pattern histogram." In Intelligent Computing Theories, pp. 435-442. Springer Berlin Heidelberg, 2013.
- [13] Lee, Edward, Sungho Kim, Wei Kang, Daeban Seo, and Jamie Paik. "Contrast enhancement using dominant brightness level analysis and adaptive intensity transformation for remote sensing images." Geoscience and Remote Sensing Letters, IEEE 10, no. 1 (2013): 62-66.
- [14] Wen, Haocheng, Yonghong Tian, Tiejun Huang, and Wen Gao "Single underwater image enhancement with a new optical model." In Circuits and Systems (ISCAS), 2013 IEEE International Symposium on, pp. 753-756. IEEE, 2013.
- [15] Nercessian SC, Panetta K, Agaian SS. Non-linear direct multi-scale image enhancement based on the luminance and contrast masking characteristics of the human visual system. Image Processing, IEEE Transactions on. 2013 Sep; 22(9):3549-61.
- [16] Huynh-The T, Le-Tien T. Brightness preserving weighted dynamic range histogram equalization for