

"A STUDY ON PROPERTIES OF SELF-CURING CONCRETE USING POLYETHYLENE GLYCOL-400"

Dr. U. B. Choubey¹, Gajendra Raghuvanshi²

¹Professor, Dept. of Civil Engineering, SGSITS, Indore ²PG Scholar, Dept. of Civil Engineering, SGSITS, Indore ***

Abstract: *As water is becoming a scarce material day-by*day, there is an urgent need to do research work pertaining to saving of water in making concrete and in constructions. Curing of concrete is maintaining satisfactory moisture content in concrete during its early stages in order to develop the desired properties. Curing of concrete plays a major role in developing the concrete microstructure and pore structure and hence improves its durability and performance. The use of self-curing admixtures is very important from the point of view that saving of water is a necessity everyday (each 1m³ of concrete requires 3m³ of water in a construction, most of which is used for curing). Keeping importance to this, an attempt has been made to develop self-curing concrete by using water-soluble Polyethylene Glycol as self-curing agent. The function of selfcuring agent is to reduce the water evaporation from concrete, and hence they increase the water retention capacity of concrete compared to the conventionally cured concrete.

The present investigation involves the use of self-curing agent viz., polyethylene glycol (PEG) of molecular weight 400 (PEG-400) for dosages of 0%, 0.5%,1% and 2% by weight of cement added to mixing water in the concrete. Comparative studies were carried out for compressive strength for conventional and self-cured concrete mixture of M20, M30 and M40 grades at standard ages (7, 14 and 28 days). It was also found that 1% dosage of PEG-400 by weight of cement was optimum for M20, and M30 grade of concrete while 0.5 %dosage of PEG-400 was optimum for M40 grade concrete for achieving maximum strength without compromising workability.

Keywords: Self-curing concrete, Self-curing agent, Polyethylene Glycol (PEG-400), Water retention, Compressive strength, Workability, Saving of water.

1.INTRODUCTION

For the few decades, Concrete has been the most versatile material used in the construction industry. It is the second most consumed material in the world due to its high compressive strength and durability. Conventional concrete, which is the mixture of cement, fine aggregate, coarse aggregate and water needs curing to achieve required strength. When cement is added to water, hydration reaction takes place and this hydration process is necessary for hardening of concrete. Curing is the process to avoid moisture content deficiency from concrete during the hydration process. Effect from curing has a strong influence on the properties of hardened concrete such as it will increase the durability, strength, volume stability, abrasion resistance, impermeability and resistance to freezing and thawing. If water is not provided then shrinkage of concrete takes place which results in cracking. Furthermore, unexpected shrinkage and temperature cracks can reduce the strength, durability, and serviceability of the concrete.

Practically good curing of concrete is not achievable in many cases due to unavailability of suitable quality of water and many other practical difficulties. During the last two decades, concrete technology has been undergoing rapid Improvements. With conventional ingredients it is possible to design reasonably good fast track concrete mixture using admixtures. Internally cured concrete can be achieved by adding Self Curing Agents. Water soluble polyethers are generally used as self-curing agents. The goal of internal curing is to provide water in the proper amount with a proper spatial distribution so that the entire three-dimensional microstructure of hydrating cementitious paste remains saturated and autogenous stress free.

1.1Materials and Their Properties

Following are the materials required:

- 1) Cement (OPC 43 grade)
- 2) Fine Aggregate (Sand): Fine Aggregates used was obtained from a nearby source. The fine aggregate confirming to zone 3 according to IS: 383-1970.

Table -1: Physical	Properties	of Fine Aggregate
--------------------	-------------------	-------------------

Physical Properties	Observed Values
Specific Gravity	2.64
Bulk Density (Loose), Kg/m ³	1585
Bulk Density (Compacted),Kg/m ³	1610

 Natural Coarse Aggregate: Crushed stone was used as Coarse Aggregate confirming to IS: 383-1970. Maximum coarse aggregate size used is 20mm.

Physical Properties	Observed Values
Specific Gravity	2.81
Bulk Density (Loose), Kg/m ³	1435
Bulk Density	1620
(Compacted),Kg/m ³	

- 4) PEG-400: Polyethylene Glycol (PEG), also known as Poly-oxy-ethylene (POE) or Polyethylene Oxide (PEO), is a condensation polymer of ethylene oxide and water having a general formula H-(OCH2CH2)n-OH, where n is the average number of repeating oxy ethylene groups typically ranging from 4 to 180 approx. The abbreviation (PEG) is defined in combination with a numeric suffix which indicates the average molecular weights. One common feature of PEG appears to be the water-soluble substance. PEG is non-toxic, odourless, lubricating, neutral, non-volatile and non-irritating and is used in a variety of Pharmaceutical works.
- 5) Admixture: In this experimental study a super plasticizer of BASF chemical company has been used to increase the strength of M40 grade of concrete by reducing water-cement ratio.
- 6) Water: Water used was fresh, colourless, odourless, and tasteless potable water that was free from organic matter of any type.

1.2 Scope of the work

The scope of the work or research is to study the mechanical characteristics of concrete such as compressive strength, by varying the dosages of 0.5%, 1.0% and 2% of PEG-400 by weight of cement for M20, M30 and M40 grade of concrete.

1.3 Objective of study

The objective is to study the mechanical characteristic of concrete i.e. compressive strength by varying the

percentage of PEG-400 from 0% to 2% by weight of cement for M20, M30 and M40 grade of concrete assumes greater importance to learn usefulness of PEG-400 in the early and later strength gain of concrete mixtures typically for draught prone areas.

2. RESEARCH METHODOLOGY

The systematic approach to study the gaps identified in the literature survey will be followed. Step by step methodology of the proposed work is as follows.

- a) Design of Concrete Mix as per IS: 10262-2009
- b) Addition of different percentages dosages of Chemical PEG-400
- c) Casting of Concrete Cubes
- d) Testing the Cube specimens

2.1 Details of Test Specimens:

Cubes of size 150x150x150 mm will be used and total 108 cube specimens will be prepared with and without Polyethylene glycol (PEG-400). Total twenty-seven (27) number of cube specimens will be prepared for concrete mixes of M20, M30 and M40 grades without using PEG-400. Total eighty-one (81) number of cube specimens will be prepared for concrete mixes of grades M20, M30 and M40 using PEG-400.

3. CONCRETE MIX DESIGN

In this study concrete of grades M20, M30 and M40 has been prepared as per design mix IS 10262:2009 which are as shown in table-3.


Grade of Concrete	Unit of Batch	Water (Liters)	Cement (Kg)	F.A. (Kg)	C.A. (Kg)
	Content	186	372	580	1283
M20	Ratio	0.50	1	1.56	3.45
	Content	186	413.33	586.17	1238.50
M30	Ratio	0.45	1	1.42	3.0
	Content	153	425	612	1293.2
M40	Ratio	0.36	1	1.44	3.04

4. RESULTS & DISCUSSION

4.1 Workability Test

4.1.1 Slump and compaction factor test

As the % of PEG-400 is increased the slump and compaction factor is found to be increased. But, the rate of



e-ISSN: 2395-0056 p-ISSN: 2395-0072

increase of slump and compaction factor for M40, M30 concrete is less than that of M20 concrete. The results of the cube specimens are as shown in table 4, figure1 and figure 2.

Table-4: Slump cone and Compaction factor test results

PEG	Slump (mm)			Compaction factor		
400(%)	M20	M30	M40	M20	M30	M40
0	65	50	40	0.87	0.84	0.83
0.5	90	70	60	0.90	0.86	0.85
1.0	110	90	85	0.93	0.89	0.88
2.0	160	140	135	0.96	0.92	0.90

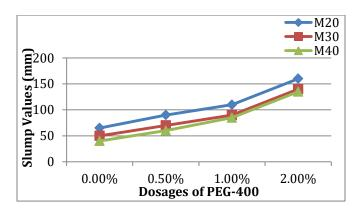


Fig- 1: Slump Cone Test Results

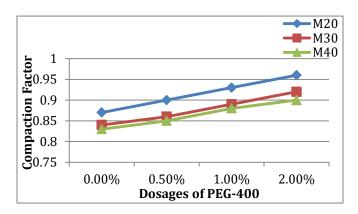


Fig-2: Compaction factor Test Results

4.2 Non Destructive Testing

Rebound Hammer Test and Ultrasonic Pulse Velocity Test: In order to evaluate the compressive strength of concrete, 3 cube specimens provided were analyzed for each grade and each dosage of PEG- 400 by the rebound hammer and the ultrasonic pulse velocity test apparatus at 28 days of casting of cubes in the laboratory. The results for specimens are shown in table 5, figure 3 and figure 4.

Table-5: Rebound hammer and ultrasonic pulse velocity test results

PEG 400 (%)	Rebound Hammer Values (N/mm²)		Vel	asonic P ocity Val 1/second	lues	
	M20	M30	M40	M20	M30	M40
0.0	26.94	38.31	48.13	4139	4351	4387
0.5	27.06	38.50	48.79	4293	4412	4564
1.0	28.86	38.61	48.35	4363	4460	4515
2.0	27.50	38.15	47.74	4290	4446	4454

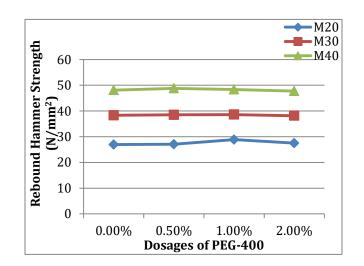


Fig-3: Rebound hammer test results at 28 days

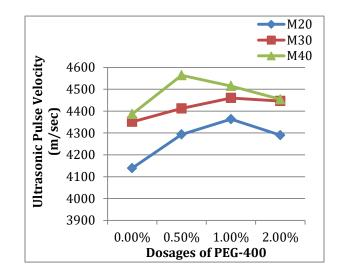


Fig-4: Ultrasonic pulse velocity test results at 28 days

4.3 Destructive Testing Compressive Strength:

Table-6: Compressive Strength of M20 Grade of Concrete

Mix	Percentage of PEG-400 by	Compressive Strength (N/mm ²)			
	weight of cement	7 days	14 days	28 days	
	0.0	16.86	20.97	26.84	
M20	0.5	18.31	2212	28.39	
	1.0	19.56	23.42	29.26	
	2.0	17.08	21.73	27.19	

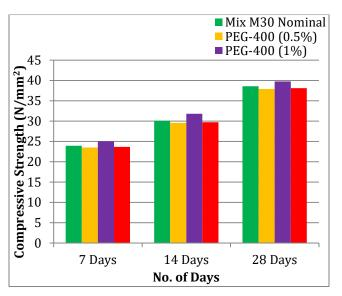


Fig-5: Bar chart of compressive strength of M20 concrete

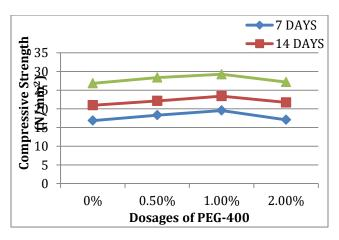


Fig-6: Line chart of compressive strength of M20 concrete

Table-7: Compressive Strength of M30 Grade of Concrete

Mix	Percentage of PEG-400 by	Com	pressive St (N/mm²)	rength
	weight of cement	7 days	14 days	28 days
	0.0	23.92	30.08	38.57
M30	0.5	23.51	29.57	37.92
M30	1.0	25.04	31.81	39.76
	2.0	23.63	29.72	38.11

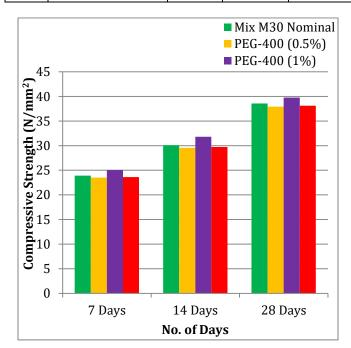
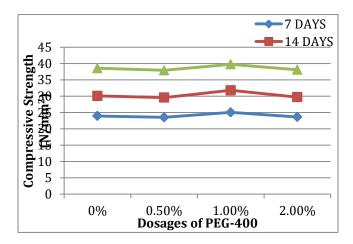
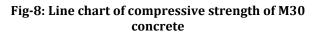


Fig-7: Bar chart of compressive strength of M30 concrete





e-ISSN: 2395-0056 p-ISSN: 2395-0072

Table-8: Compressive Strength of M40 Grade of Concrete

Mix	Percentage of PEG-400 by	Compressive Strength (N/mm ²)		
	weight of cement	7 days	14 days	28 days
	0.0	29.41	36.53	46.83
	0.5	30.52	38.15	47.69
M40	1.0	29.79	36.24	46.32
	2.0	29.64	35.65	45.13

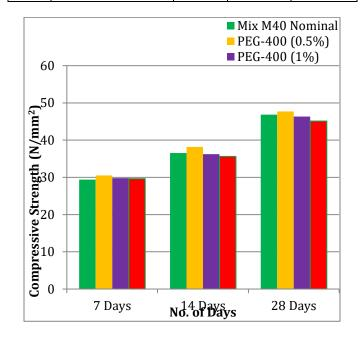
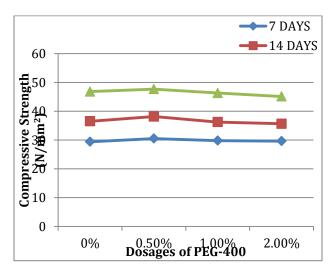


Fig-9: Bar chart of compressive strength of M40 concrete

Fig-10: Line chart of compressive strength of M40 concrete



4.4 Rate Analysis & Cost Comparison

The attempt was made to find out the rates and comparison of cost between the conventional concrete and internal curing concrete having different percentages dosages of PEG-400 including the cost of water required for curing and an labor that is needed in case of conventional concrete as shown in table 8,9,10 and 11 respectively.

Table-9: Cost of Conventional Concrete	

Grade	Requirements	Quantity (m ³)	Analysis (Rs.)	Amount (Rs.)
M20	Concrete	0.0915	7454	682
	Water	0.2745	160	44
	Labour	8hrs/day	400*7	2800
	TOTAL=3526			
M30	Concrete	0.0915	7640	699
	Water	0.2745	160	44
	Labour	8hrs/day	400*7	2800
	TOTAL=3543			
	Concrete	0.0915	7867	720
	Water	0.2745	160	44
M40	Labour	8hrs/day	400*7	2800
	TOTAL=3564			

Table-10: Cost of Internal Cured Concrete 0.5% PEG-400

Grade	Requirem	Quantity	Analysis	Amount	
	ents	(m ³)	(Rs.)	(Rs.)	
	Concrete	0.0915	7454	682	
M20	PEG-400	0.397	1148	456	
	TOTAL=1138				
	Concrete	0.0915	7640	699	
M30	PEG-400	0.397	1148	456	
	TOTAL=1155				
	Concrete	0.0915	7867	720	
M40	PEG-400	0.397	1148	456	
	T0TAL=1176				

Grade	Requirem	Quantity	Analysis	Amount
	ents	(m ³)	(Rs.)	(Rs.)
	Concrete	0.0915	7454	682
M20	PEG-400	0.441	1148	507
	TOTAL=1189			
M30	Concrete	0.0915	7640	699
	PEG-400	0.441	1148	507
			TO 1	TAL=1206
	Concrete	0.0915	7867	720
M40	PEG-400	0.441	1148	507
	T0TAL=1227			

Table-12: Cost of Internal Cured Concrete 2% PEG-400

Grade	Requirem ents	Quantity (m ³)	Analysis (Rs.)	Amount (Rs.)
M20	Concrete	0.0915	7454	682
	PEG-400	0.453	1148	521
	TOTAL=1203			
M30	Concrete	0.0915	7640	699
	PEG-400	0.453	1148	521
	TOTAL=1220			
M40	Concrete	0.0915	7867	720
	PEG-400	0.453	1148	521
	TOTAL=1241			

5 CONCLUSIONS

On the basis of the results obtained from the present study, following conclusions can be drawn:

- 1) PEG-400 was found to be effective as a self-curing agent. It was found that every grade of concrete has one optimum percentage of dosage which it requires to give the maximum strength. It was found that the optimum dosage of PEG-400 for M20 was 1%, for M30 it was 1% and for M40 it was 0.5%.
- 2) Compressive strength of concrete with an optimum dosage of PEG-400 gives higher compressive strength as compared to conventionally cured concrete. By the use of PEG-400 it is observed that the workability of concrete also increases and concrete becomes flow able.
- 3) It is concluded that use of PEG-400 is a better option to form an internally cured concrete which does not compromise with its strength. 100% curing water can be saved as there is no need of curing process required for internally cured concrete.

4) The cost of internally cured concrete is less as compared to conventional concrete.

5.1 Future Scope of Internally Cured Concrete with PEG-400:

It can become a new practice in construction field of replacing conventional concrete with internally cured concrete to skip curing process. It can be used for normal as well as high strength concrete. More of research can be done such as self-compacted internally cured concrete. Research on internally cured concrete in hot and cold weather condition can be done. Many other properties of concrete can also be studied such as chemical and physical properties.

REFERENCES

[1] Amal Francis k., Jino John, "Experimental investigation on mechanical properties of self-curing concrete", International Journal of Emerging Vol.2, Issue3, pp 641-647, 2013.

[2] Cano Barrita, B.J. Balcom, T.W. Bremner, M.B. MacMillan, W.S. Langley "Moisture distribution in drying ordinary and High performance concrete cured in simulated hot dry climate", Kluwer academic Publishers October 2004.

[3] C. Selvamony, M.S. Ravikumar, S.U. Kannan and S. Basil Gnanappa, "Investigations on self-compacted self-curing concrete using limestone powder and clinkers", Vol.5, No.3 ARPN Journal of Engineering and Applied, 2010.

[4] Dhir, R.K., Hewlett, P.C., Lota, J.S., and Dyer, T.D.,(1996), "Influence of Microstructure on the Physical properties of Self-Curing Concrete," ACI Materials Journal, Vol.93(5), pp. 465-471.

[5] El-Dieb .A.S, "Self-curing concrete: Water retention, hydration and moisture transport", Construction and Building Materials 21 (2007), pp. 1282–1287.

[6] Hans W. Reinhardt and Silvia Weber, (1998), "Self-Cured High Performance Concrete ", Journal Of Materials In Civil Engineering November 1998.

[7] Hoff, G.C., "Internal Curing of Concrete Using Lightweight Aggregates," Theodore Bremner Symposium, Sixth CANMET/ACI, International Conference on Durability, Thessaloniki, Greece, June 1-7 (2003).

[8] John Roberts and Ron Vaughn, (2013), "Internal Curing Improves Flexural And Compressive Strength Of Pervious Concrete", Northeast Solite Corporation Saugerties, New York.

[9] Kovler , K., Souslikov , A., and Bentur, A., "Pre-soaked lightweight aggregates as additives for internal curing of high-strength concretes," Cement, Concrete and Aggregates, Vol. 26, No. 2, 2004, CCA12295, pp. 131-138.

[10] K.vedhsakthi1,M.saravanan2,Development of normal and high strength self-curing concrete using sap and comparison of strength characteristics, international journal of engineering research & technology volume :03 Issue 10 Oct 2014.